


· Robert Max Steenskist .

LOTTIZO The path of the hedgefox

ENGLISH ACTIVITIES

Activity 1

1. Look how each tree would look like according to the season, then decorate it using different materials.




2. Looks li	ke hedgehog is not feeling very safe about going outside
	Think back about a moment when you did not feel safe. Use drawings and words to describe your feelings. For example: "worried"
	We should always listen to our feelings, Use drawings to brainstorm things you can do to help yourself feel safe again

Cooking with Fox and Hedgehog



3. Using drawings and words, make a list of the tips Fox and Hedgehog teach us to cook a great recipe.




4. What makes you feel different? Ask 5 partners the question and use the stickers to complete the graph.

	Friend 1	Friend 2	Friend 3	Friend 4	Friend 5
Eyes color					
Gender					
Height					
Age					
Hair					



5. Using drawings explain the meaning of the next words.



6. Word Search:

Company Opponents Agile

Opportunity Recognize Fox

Hedgehog Initiative

,													
F	Р	М	R	E	С	0	G	N	1	Z	Е	Α΄	к
Α	G	В	U	s	D	х	Υ	s	F	Υ	С	н	В
F	o	x	Н	V	J	K	Z	-1	С	S	U	1	D
S	М	Т	Т	1	Z	W	С	F	Υ	J	D	0	G
A T	G	1	L	E	0	Р	s	U	В	F	Α	Т	М
	L	С	0	М	Р	Α	N	Υ	Z	1	٧	D	Q
В	Т	N	F	х	U	R	U	х	E	0	W	R	o
	z	E	1	N	1	Т	1	Α	Т	1	٧	E	U
Z	N	н	0	Р	Р	o	R	Т	U	N	1	Т	Υ
A	н	E	D	G	E	н	0	G	В	K	F	н	Q
С	E	0	Р	Р	0	N	E	N	T	S	В	K	1
0	Т	Q	F	D	L	А	1	Υ	В	0	J	D	F
D	W	Z	Р	В	L	Р	Α	F	Р	U	N	Х	Т
C O D	L	E	D	Н	Р	N	Н	С	Z	s	Υ	1	В
				~~		~~~				~~~			


7. Feed the soul: You see how food reunited hedgehog and fox... Take some time with your family to prepare a recipe together. Then, take a picture and paste it her.



8. Just like hedgehog and fox, we also disagree with our friends or family... Think of a person you would like to apologize now, and write a letter for them:



9. Fox and hedgehog went to through different emotions during the story, how many did you identify? Draw and write the emotions each character experienced



10. Now is time for you to create the characters of your own story! Use popsicle sticks, papers, wool or any other materials to create a puppet. Then, give it a name and imagine their story. (You can paste the result in this page)





See you later....